

#### КИЇВСЬКИЙ НАЦІОНАЛЬНИЙ УНІВЕРСИТЕТ ТЕХНОЛОГІЙ ТА ДИЗАЙНУ ЦЕНТР ПРАЦІ ТА КАР'ЄРИ



#### АНАЛІЗ ПРАЦЕВЛАШТУВАННЯ ВИПУСКНИКІВ (БАКАЛАВРИ)

### КИЇВСЬКОГО НАЦІОНАЛЬНОГО УНІВЕРСИТЕТУ ТЕХНОЛОГІЙТА ДИЗАЙНУ

2024 року випуску

за результатами анкетування та опитування випускників

Період опитування: жовтень 2024р. - січень 2024 р.

(5 – 7 місяців після закінчення бакалаврату)

ВИПУСК – 1433 осіб, ОПИТАНО – 367 особа (25,61 %)

# ANALYSIS OF EMPLOYMENT OF GRADUATES (BACHELORS) OF KYIV NATIONAL UNIVERSITY OF TECHNOLOGIES AND DESIGN

2024 year of graduation

according to the results of the survey of graduates

Poll period: October 2024 - January 2025

(5 - 7 months after graduation)

GRADUATES – 1433, SURVEYED – 322 (25,61 %)

## ІНФОРМАЦІЯ ЗА ФАКУЛЬТЕТАМИ ТА ІНСТИТУТАМИ INFORMATION BY FACULTIES AND INSTITUTES

	<b>Випуск</b> Graduates	Опитано Surveyed	Продовжують навчання Continue their studies	<b>Працевлаштовані</b> Етрloyed	Працюють за фахом Work in the specialty	Мають власний бізнес Own business
Факультет дизайну Faculty of Design	351	45	8	28	19	8
Факультет управління та бізнес- дизайну Faculty of Management and Business Design	332	62	10	39	16	14
Факультет культурних і креативних індустрій Faculty of Cultural and Creative Industries	125	26	2	23	17	1
Факультет мистецтв і моди Faculty of Arts and Fashion	132	54	7	38	29	4
Факультет хімічних та біофармацевтичних технологій Faculty of Chemical and Biopharmaceutical Technologies	234	55	7	44	24	13
Факультет мехатроніки та комп'ютерних технологій Faculty of Mechatronics and Computer Technologies	133	65	10	45	21	2
Інститут інженерії та інформаційних технологій Institute of Engineering and Information Technologies	38	24	8	15	14	1
Інститут права та сучасних технологій Institute of Law and Modern Technologies	88	36	6	20	12	5
РАЗОМ	1433	367	58	252	152	48

### **Faculty of Design**

### 306 Graduates 45 Respondents

#### Year of bachelor's degree

2022 – 12 (26,7 %)

2023 - 19 (42,2 %)

2024 – 14 (31,1 %)

### What educational program did you study? (bachelor's degree)

- Fashion Design 16 (35,5%)
- Graphic Design– 17 (37,8 %)
- Environmental Design 8 (17,8 %)
- Multimedia Design 4 (8,9 %)

#### What are you currently doing?

- I work by profession 19 (42,2%)
- I do not work in my profession 9 (20%)
- I have my own business 8 (17,8%)
- I continue my studies 8 (17,8%)
- I work and study at the same time -1 (2,2%)

### Is the education received within the OP necessary in your current work?

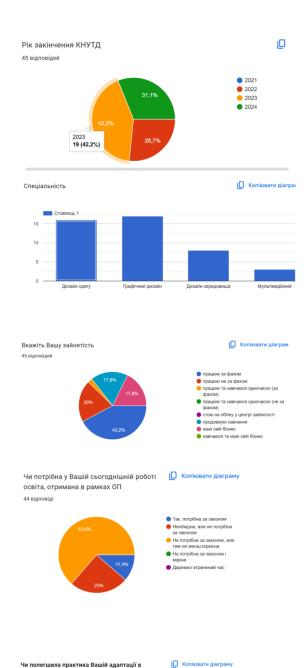
- yes, required by law 5 (11,4%)
- it is necessary, but not required by law 11 (25 %)
- not required by law, but nevertheless useful 28 (63,6%)

### Did the practice facilitate your adaptation in the profession?

- yes 14 (31,8%)
- rather yes, than no -22 (50%)
- rather no, than yes -5 (11,4%)
- no 2(4,5%)
- I don't know what it is about at all (2,3%)

### Факультет дизайну

### 306 випускники 45 опитаних



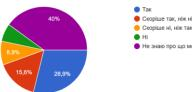
професії? 44 відповіді

- yes –13 (28,9%)
- rather yes, than no -7 (15,6 %)
- rather no, than yes -4 (8.9 %)
- no 3 (6,7 %)
- I don't know what it is about at all -18 (40 %)

Чи полегшил участь у програмі міжнародної мобільності Вашій адаптації у професійні сфері? 45 відповідей



П Копіювати діагра



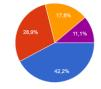
### Do you use the competences acquired during your studies at the University in your activities?

- yes -19(42,2%)
- rather yes, than no -13 (28.9%)
- rather no than yes -8 (17.8%)
- no 5 (11,1 %)

Чи використовуєте Ви отримані за час навчання в Університеті компетенції в своїй діяльності?









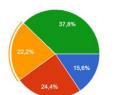
### • ні

### Did the university's graduate employment assistance service help you in your job search?

- yes -7 (15,6%)
- rather yes, than no 11 (24,4%)
- rather no, than yes -10 (22,2%)
- no 17 (37,8%)

Чи допомогла Вам у пошуку роботи університетська служба сприяння працевлаштуванню випускників?









### If you could go back in time, would you go back to the University?

- yes, for the same OP at the same university 21 (46,7 %)
- yes, but for another OP at the same university -8 (17,8%)
- yes, to the same OP, but to a different university 4 (8,9 %)
- yes, to another OP, to another university -2 (4,4 %)
- no, I wouldn't go to university 10 (22,2 %)

Якби була можливість повернутися в минуле, стали б Ви знову вступати до університету?







## Faculty of Management and Business Design

## 332 Graduates62 Respondents

#### Year of bachelor's degree

2022- 15 (24,2%)

2023 – 26 (41,9 %)

2024 - 21 (33,9 %)

### Specialty in which you are studying (bachelor's degree)

- marketing 12 (20,3%)
- finance, banking and insurance 17 (28,8%)
- management– 12 (20,3%)
- economy 15 (25,5%)
- public management and administration − 3
   (5,1%)

#### What are you currently doing?

- I work by profession 16 (25,8%)
- I do not work in my profession 19 (30,6%)
- I continue my studies 10 (16,1 %)
- I have my own business 14 (4,8%)
- I serve in the Armed Forces of Ukraine 3 (4,8%)

### Is the education received within the OP necessary in your current work?

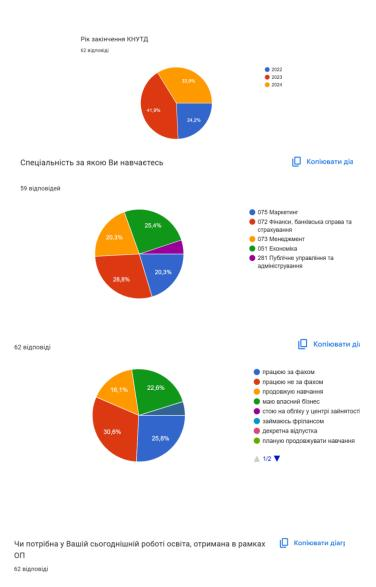
- yes, required by law 36 (58,1%)
- it is necessary, but not required by law 14 (22,6%)
- not required by law, but nevertheless useful
   12 (19,4%)

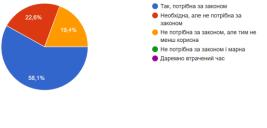
### Did the practice facilitate your adaptation in the profession?

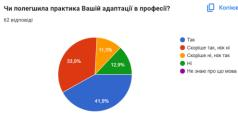
- yes 26 (41,9%)
- rather yes, than no -21 (33,9%)
- rather no, than yes -7 (11,3%)
- no -7 (12,9%)

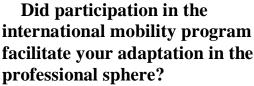
### Факультет управління та бізнес-дизайну

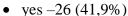
### 332 випускники 62 опитаних











- rather yes, than no -24 (38,7%)
- rather no, than yes -7(11,3%)
- no 5 (8,1%)

## Do you use the competences acquired during your studies at the University in your activities?

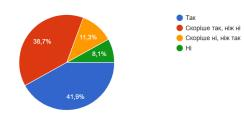
- yes -12(40,3%)
- rather yes, than no -20 (32,3%)
- rather no, than yes -12 (19,4%)
- no -5 (8,1%)

#### Did the university's graduate employment assistance service help you in your job search?

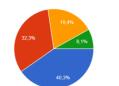
- yes 15(24,2%)
- rather yes, than no 12 (19,4%)
- rather no, than yes -13 (21%)
- no -22 (35,5%)

### If you could go back in time, would you go back to the University?

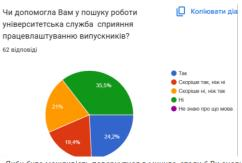
- yes, for the same OP at the same university 29 (79%)
- yes, but for another OP at the same university -8 (12,9%)
- yes, to the same OP, but to a different university -2 (3,2%)
- yes, to another OP, to another university 2 (3,2%)



Чи використовуєте Ви отримані за час навчання в Університеті компетенції в своїй діяльності? Копіювати діє

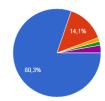






Якби була можливість повернутися в минуле, стали 6 Ви знову вступати до Університету?

71 відповідь





 Так, але на іншу ОП в цей же університет
 Так, на ту ж ОП, але в інший ЗВО

Так, але на іншу ОП в інший ЗВО
 Ні, не став би вступати до

## **Faculty of Cultural and Creative Industries**

## 125 Graduates26 Respondents

#### Year of bachelor's degree

- 2022 4 (15,4%)
- 2023 14 (53,8 %)
- 2024 8 (30.8 %)

### **Educational program (bachelor's degree)**

- 241Hotel and restaurant business 10 (38,46%)
- 242 Tourism and recreation 16 (57,14%)

#### What are you currently doing?

- I work by profession –17 (65,4%)
- I do not work in my profession 6 (23,1 %)
- I continue my studies 2 (7,7%)
- I have my own business -1 (3,8%)

### Is the education received within the OP necessary in your current work?

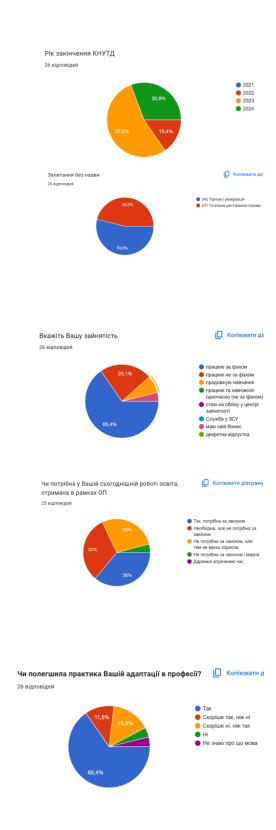
- yes, required by law –9 (36%)
- it is necessary, but not required by law 8 (32%)
- not required by law, but nevertheless useful 7 (28 %)
- not required by law and useless—1 (4%)

### Did the practice facilitate your adaptation in the profession?

- yes 17 (65,4%)
- rather yes, than no -3 (11,5%)
- rather no, than yes -4 (15,5%)
- no 1 (3.8%)
- I don't know what it is about at all -1 (3,8%)

### Факультет культурних і креативних індустрій

#### 125 випускники 26 опитаних



- yes -18 (69,2%)
- rather yes, than no 5 (19,2%)
- rather no, than yes -5 (19,2%)
- no -2(7,7%)

## Do you use the competences acquired during your studies at the University in your activities?

- yes -13 (50%)
- rather yes, than no -9 (34,6%)
- rather no, than yes -3 (11,5%)
- no 1 (3.85%)

Did the university's graduate employment assistance service help you in your job search?

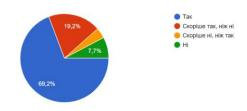
- yes 10 (38,5%)
- rather yes, than no -5 (19,2%)
- rather no, than yes –7 (26,9%)
- no 3 (11,5%)
- I don't know what it is about at all -1(3.8%)

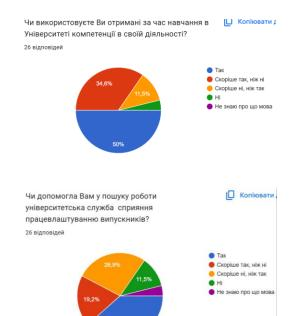
### If you could go back in time, would you go back to the University?

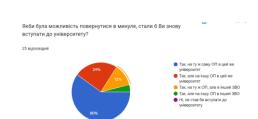
- yes, for the same OP at the same university 15 (60%)
- yes, but for another OP at the same university – 6 (24%)
- yes, for the same OP, but at a different university 3 (12%)
- yes, to another OP, to another university – 1 (4%)

Чи полегшила участь у програмі міжнародної мобільності Вашій адаптації в професійній сфері.

[ Копі







## Faculty of Arts and Fashion

## 132 raduates54 Respondents

#### Year of bachelor's degree

2022 - 18(33,3)

2023 - 13 (24,1 %)

2024 - 23 (42,5 %)

### What educational program are you studying? (bachelor's degree)

- 015.36 Vocational Education (Consumer Industry Technologies)– 28 (51,9%)
- 182 Consumer Industry Technologies 26 -(48,1 %)
- I work by profession 29 (53,7%)
- I do not work in my profession 9 (16,7%)
- I have my own business 4 (7,4%)
- I continue my studies 7 (13%)
- Postnatal leave- 5 (9,3%)

### Is the education received within the OP necessary in your current work?

- yes, required by law 18 (33,3%)
- it is necessary, but not required by law 16 (29,6%)
- not required by law, but nevertheless useful 18 (33,3%)
- not required by law and useless 2 (3,7%)

### Did the practice facilitate your adaptation in the profession?

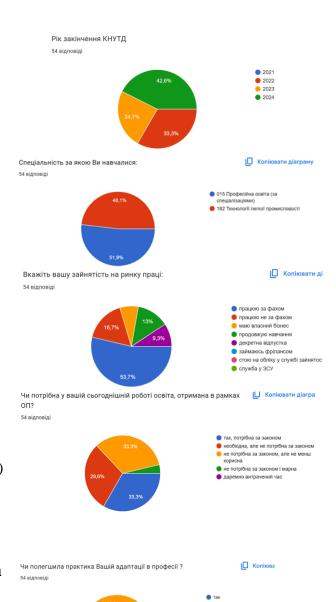
- yes 20 (37 %)
- rather yes, than no -8 (14,8%)
- rather no, than yes -23 (42,6%)
- no 3 (5,6 %)

## Did participation in the international mobility program facilitate your adaptation in the professional sphere?

- yes -15 (27,5%)
- rather yes, than no -12(23.5%)
- rather no, than yes -9 (17,6%)
- I don't know what it is about at all -15 (29,4%)
- no 1(2%)

## Факультет мистецтв і моди

### 132 випускники 54 опитаних



Ни полегшила участь у програмі міжнародної мобільності Вашій

адаптації в професійній сфері?

51 відповіль

## Do you use the competences acquired during your studies at the University in your activities?

- yes -17(32,7%)
- rather yes, than no -19 (36,5%)
- rather no, than yes -15 (28,8%)
- no 1 (1.9%)

### Did the university's graduate employment assistance service help you in your job search?

- yes -15(27,8%)
- rather yes, than no -9 (16,7%)
- rather no, than yes -13 (24,1%)
- no 17 (31,5%)

### If you could go back in time, would you go back to the University?

- yes, for the same OP at the same university -36 (76,59%)
- yes, but for another OP at the same university -6 (12,76%)
- yes, to another OP, to another university -4 (8,51%)
- no, I wouldn't go to university 1 (2,13%)



 так, на ту ж саму ОП в цей же університет
 так, але на іншу ОП в цей же університет

гак, на ту ж ОП, але в інший ЗВО

гак, але на іншу ОП в інший ЗВО Ні, не став би вступати до

# Faculty of Chemical and Biopharmaceutical Technologies

### 234 Graduates 55 Respondents

#### Year of bachelor's degree

2021 – 11 (22%)

2022 - 10(20%)

2023 - 14 (28 %)

2024 - 15(30%)

### What educational program did you study? (bachelor's degree)

- biotechnology -12 (57,1%)
- biotechnology of high molecular weight compounds 9 (42,9%)

#### What are you currently doing?

- I work by profession 24 (43,6%)
- I do not work in my profession 7 (12,7%)
- I have my own business 13 (23,6%)
- I continue my studies 7 (12,7%)
- Other -4 (7,4%)

### Is the education received within the OP necessary in your current work?

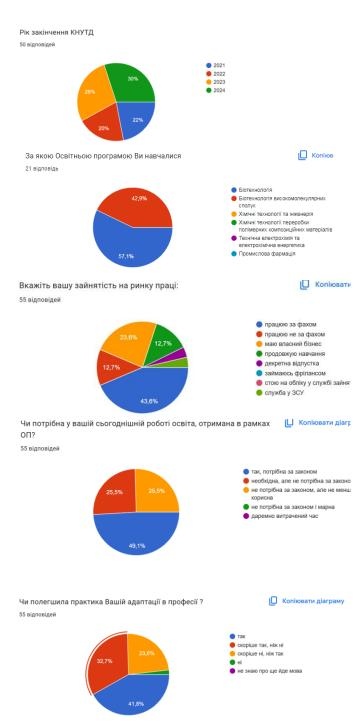
- yes, required by law 27 (49,1%)
- it is necessary, but not required by law 14 (25,5%)
- not required by law, but nevertheless useful 14 (25,5 %)

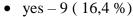
### Did the practice facilitate your adaptation in the profession?

- yes 23 (41,8%)
- rather yes, than no -18 (32,7%)
- rather no, than yes -13 (23,6%)
- no 1(1,8%)

# Факультет хімічних та біофармацевтичних технологій


#### 234 випускники 55 опитаних





- rather yes, than no -23 (41,8%)
- rather no, than yes -5 (9,1%)
- no -4(7,3%)
- I don't know what it is about at all 14 (25,5%)

## Do you use the competences acquired during your studies at the University in your activities?



- rather yes, than no -14(25,5%)
- rather no, than yes -12 (21,8%)

#### Did the university's graduate employment assistance service help you in your job search?

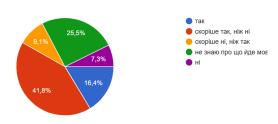
- yes -9 (16,4%)
- rather yes, than no -16 (29,1%)
- rather no, than yes -1 (1,8 %)
- no -29 (52,7%)

### If you could go back in time, would you go back to the University?

- yes, for the same OP at the same university 34 (61,8%)
- yes, but for another OP at the same university
  12(21,8%)
- yes, to the same OP, but to a different university -7 (12,7%)
- yes, but for another OP, to another university
  2 (3,6%)

Чи полегшила участь у програмі міжнародної мобільності Вашій адаптації в професійній сфері?

55 відповідей

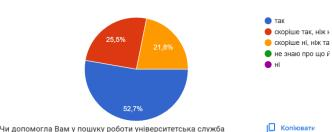


□ Копін

П Копію

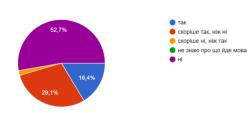
Чи використовуєте Ви отримані за час навчання в Університеті компетенції в своїй діяльності?

55 відповідей



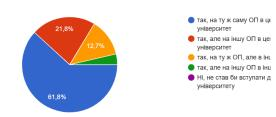
Чи допомогла Вам у пошуку роботи університетська служба сприяння працевлаштуванню випускників?

5 вілповілей



Якби була можливість повернутися в минуле, стали б Ви знову вступати до університету?

ninnoninoù



### Faculty of Mechatronics and Факультет мехатроніки та **Computer Technologies**

### 133 Graduates **65 Respondents**

#### Year of bachelor's degree

2022 - 12 (18,5 %)2023-29 (44,6%) 2024 - 24 (36,9)%

#### What educational program did you study?(bachelor's degree)

- 131 Applied mechanics 22(33,8%)
- 122 Computer science 18 (27,7%)
- 126 Information systems and technologies -25 (38,5%)

#### What are you currently doing?

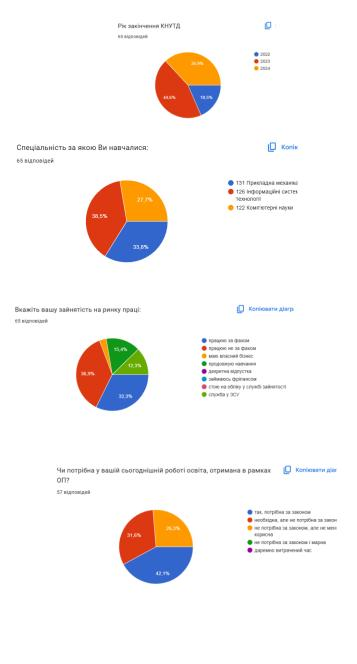
- I work by profession 21 (32,3%)
- I do not work in my profession 24 (36,9%)
- I have my own business -2 (3,1%)
- I continue my studies 10 (15,4%)
- Other -8 (12,3%)

#### Is the education received within the OP necessary in your current work?

- yes, required by law 24 (42,1%)
- it is necessary, but not required by law - 18 (31,6%)
- not required by law, but nevertheless useful - 15 (26,3%)

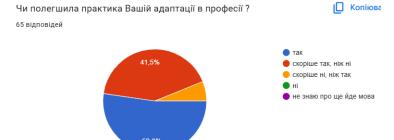
## комп'ютерних технологій

### 133 випускники 65 опитаних



#### Did the practice facilitate your adaptation in the profession?

- yes 34 (52,3%)
- rather yes, than no -27 (41,5%)
- rather no, than yes -4 (6,2 %)



- yes 9 (33,3%)
- rather yes, than no -8(29,6%)
- no 4 (14.8%)
- rather no, than yes -2 (7,4 %)
- I don't know what it is about at all 4 (14,8%)

Do you use the competences acquired during your studies at the University in your activities?

- yes -33 (71,7%)
- rather yes, than no -13 (28,3%)

Did the university's graduate employment assistance service help you in your job search?

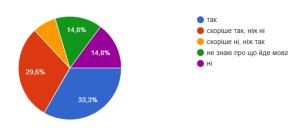
- yes -8 (27,6%)
- rather yes, than no -15 (51,7%)
- rather no, than yes -3 (10,3%)
- no -3 (10,3%)

If you could go back in time, would you go back to the University?

- yes, for the same OP at the same university -56 (87,5%)
- yes, but for another OP at the same university -7 (10,9%)
- yes, to the same OP, but to a different university -1 (1,6 %)

Чи полегшила участь у програмі міжнародної мобільності Вашій адаптації в професійній сфері?

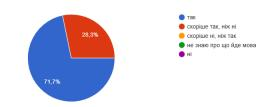
27 відповідей



Чи використовуєте Ви отримані за час навчання в Університеті компетенції в своїй діяльності?

Копіюват

6 відповідей

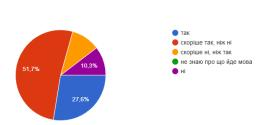


Чи допомогла Вам у пошуку роботи університетська служба сприяння працевлаштуванню випускників?

□ Копіюв

П Копію

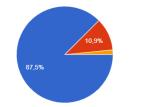
29 відповідей



Якби була можливість повернутися в минуле, стали б Ви знову вступати до університету?

□ Копіювати діаг

64 відповіді



 так, на ту ж саму ОП в цей же університет

так, але на іншу ОП в цей же університет
 так, на ту ж ОП, але в інший ЗВО
 так але на іншу ОП в інший ЗВО

 Ні, не став би вступати до університету

### Institute of Engineeringand Інститут інженерії та **Information Technologies**

### 38 Graduates 24 Respondents

#### Year of bachelor's degree

#### Specialty in which you are studying (bachelor's degree)

- 123 Computer engineering 14 (45,5%)
- 141 electrical engineering, electrical engineering and electromechanics – 12 (54,5%)

#### What are you currently doing?

- I work by profession 14 (58,3%)
- I continue my studies 8 (33,3%)
- I do not work in my profession 1 (4,2%)
- I have my own business -1 (4,2%)

#### Is the education received within the OP necessary in your current work?

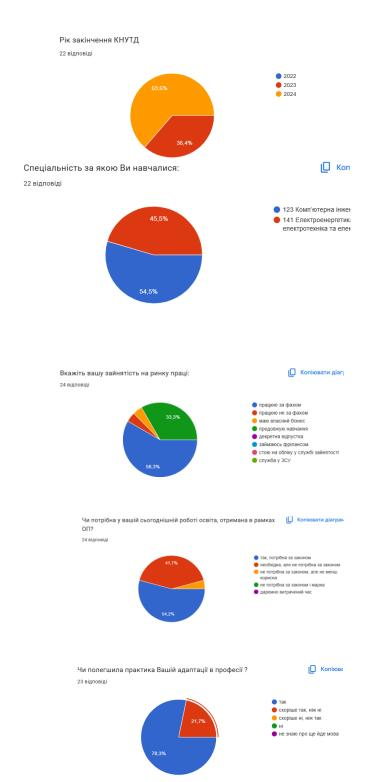
- yes, required by law 13 (54,2%)
- it is necessary, but not required by law 10(41,7%)
- not required by law, but nevertheless useful -1(4,2%)

#### Did the practice facilitate your adaptation in the profession?

- yes 18 (78,3%)
- rather yes, than no -5 (21,7%)

## інформаційних технологій

#### 38 випускники 24 опитаних



- yes 9 (37,5%)
- rather yes, than no -14 (58,3%)
- I don't know what it is about at all -1 (4,2%)

Do you use the competences acquired during your studies at the University in your activities?

- yes 19 (79,2%)
- rather yes, than no -5 (20,8%)

Did the university's graduate employment assistance service help you in your job search?

- yes -15 (62,5%)
- rather yes, than no -9 (37,5%)

If you could go back in time, would you go back to the University?

- yes, for the same OP at the same university – 20 (83,3%)
- yes, but for another OP at the same university 4 (16,7%)



## **Institute of Law and Modern Technologies**

## 88 Graduates 36 Respondents

#### Year of bachelor's degree

2024 – 22 (64,7 %) 2023 – 12 (35,3 %)

### **Educational program** (bachelor's degree)

- 081 Economic and legal activity– 13 (36,1%)
- 017 Fitness and recreationoption 23 (63,9%)

#### What are you currently doing?

- I work by profession 12 (34,3%)
- I do not work in my profession 8 (22,9 %)
- I continue my studies 6 (17,1 %)
- I have my own business 5 (14,3 %) Unemployed – 5 (14,3 %)

## Is the education received within the OP necessary in your current work?

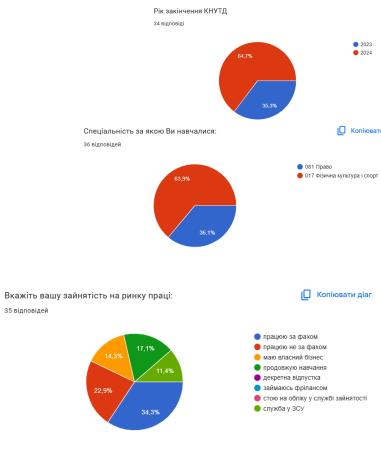
- yes, required by law 23 (65,7%)
- it is necessary, but not required by law 12 (34,3%)

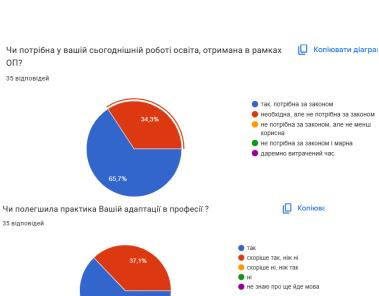
### Did the practice facilitate your adaptation in the profession?

- yes 22 (62,9%)
- rather yes, than no -13(37,1%)

## **Інститут права та сучасних** технологій

### 88 випускники 36 опитаних





- yes -19 (54,3 %)
- rather yes, than no -13 (37,2%)
- rather no, than yes -1 (2,9%)
- no 1 (2,9%)

I don't know what it's all about 1 (2,9%)

Do you use the competences acquired during your studies at the University in your activities?

- yes 35 (97,2%)
- rather yes, than no -1 (2,8%)

Did the university's graduate employment assistance service help you in your job search?

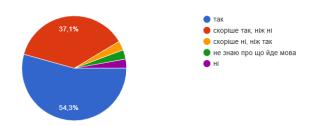
- yes 18 (66,7%)
- rather yes, than no -8 (29,6%)
- rather no, than yes -1 (3,7%)

If you could go back in time, would you go back to the University?

- yes, for the same OP at the same university 33 (84,6%)
- yes, but for another OP at the same university 6 (15,4%)

Чи полегшила участь у програмі міжнародної мобільності Вашій адаптації в професійній сфері?

35 відповідей



Чи використовуєте Ви отримані за час навчання в Університеті компетенції в своїй діяльності?

Копіюва

Копіюва

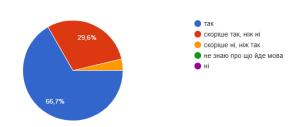
36 вілповілей



Чи допомогла Вам у пошуку роботи університетська служба сприяння працевлаштуванню випускників?

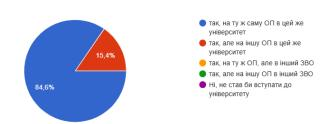


27 відповідеі



Якби була можливість повернутися в минуле, стали 6 Ви знову вступати до університету?







#### КИЇВСЬКИЙ НАЦІОНАЛЬНИЙ УНІВЕРСИТЕТ ТЕХНОЛОГІЙ ТА ДИЗАЙНУ ЦЕНТР ПРАЦІ ТА КАР'ЄРИ



### АНАЛІЗ ПРАЦЕВЛАШТУВАННЯ ВИПУСКНИКІВ (МАГІСТРИ)

### КИЇВСЬКОГО НАЦІОНАЛЬНОГО УНІВЕРСИТЕТУ ТЕХНОЛОГІЙТА ДИЗАЙНУ

2024 року випуску

за результатами анкетування та опитування випускників

Період опитування: жовтень 2024р. - січень 2025 р.

(10 - 12 місяців після закінчення магістратури)

ВИПУСК – 519 осіб, ОПИТАНО – 150 особи (28,9 %)

# ANALYSIS OF EMPLOYMENT OF GRADUATES (MASTERS) OF KYIV NATIONAL UNIVERSITY OF TECHNOLOGIES AND DESIGN

2024 year of graduation

according to the results of the survey of graduates

Poll period: October 2024 - January 2025

(10 - 12 months after graduation)

GRADUATES - 519, SURVEYED - 150 (28,9 %)

## ІНФОРМАЦІЯ ЗА ФАКУЛЬТЕТАМИ ТА ІНСТИТУТАМИ INFORMATION BY FACULTIES AND INSTITUTES

	<b>Випуск</b> Graduates	Опитано Surveyed	Продовжують навчання Continue their studies	<b>Працевлаштовані</b> Етрloyed	Працюють за фахом Work in the specialty	Мають власний бізнес Own business
Факультет дизайну Faculty of Design	93	18	-	14	5	3
Факультет управління та бізнес- дизайну Faculty of Management and Business Design	101	17	-	12	5	2
Факультет мистецтв і моди Faculty of Arts and Fashion	30	18	-	17	9	-
Факультет хімічних та біофармацевтичних технологій Faculty of Chemical and Biopharmaceutical Technologies	124	31	-	29	28	2
Факультет мехатроніки та комп'ютерних технологій Faculty of Mechatronics and Computer Technologies	72	20	-	21	9	-
Інститут інженерії та інформаційних технологій Institute of Engineering and Information Technologies	53	15	-	14	5	1
Інститут права та сучасних технологій Institute of Law and Modern Technologies	23	16	1	13	10	2
Факультет культурних і креативних індустрій Faculty of Cultural and Creative Industries	23	15	-	12	7	3
РАЗОМ	519	150	1	132	78	13

### **Faculty of Design**

## 93 Graduates18 Respondents

### Specialty in which you are studying? (Master's degree)

• design – 18 (100 %)

### Year of graduation from KNUTD(Master's degree)

- 2023 11 ( 61,1%)
- 2024 7(38,9%)

#### What are you currently doing?

- I work by profession 9 (50%)
- I do not work in my profession 5 (27,8%)
- I have my own business -3 (16,7 %)
- Postnatal leave 1 (5,6%)

### Is the education received within the OP necessary in your current work?

- yes, required by law –7 (46,7%)
- it is necessary, but not required by law 3 (20%)
- not required by law, but nevertheless useful
   5 (33,3%)

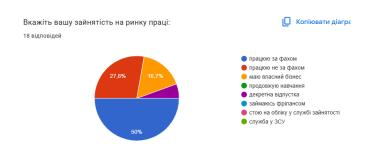
### Did the practice facilitate your adaptation in the profession?

- yes 8 (57,1%)
- rather yes, than no -4 (28,6 %)
- I don't know what it is about at all -2 (14,3%)

### Факультет дизайну

### 93 випускники 18 опитаних





Чи потрібна у вашій сьогоднішній роботі освіта, отримана в рамках ☐ Копіювати діаграму ОП?

15 відповідей

Так, потрібна за законом

Необхідна, але не потрібна за законом

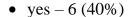
Не потрібна за законом, але не менш корисна

не потрібна за законом і марна

не потрібна за законом і марна

не потрібна за законом і марна





- rather yes, than no -5 (33,3%)
- I don't know what it is about at all − 3
   (20%)
- no 1 (6,7%)

Do you use the competences acquired during your studies at the University in your activities?

- yes 9 (52,9%)
- rather yes, than no -7 (41,2%)
- no 1 (5,9%)

Did the university's graduate employment assistance service help you in your job search?

- yes 3(16,7%)
- rather yes, than no -6 (33,3%)
- rather no, than yes -2 (11,1%)
- no 7 (38,9%)

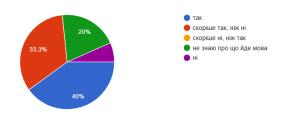
If you could go back in time, would you go back to the University?

- yes, for the same OP at the same university 11 (61,1%)
- yes, but for another OP at the same university
  5 (27,8%)
- no, I wouldn't go to university 2 (11,1%)

Чи полегшила участь у програмі міжнародної мобільності Вашій адаптації в професійній сфері?



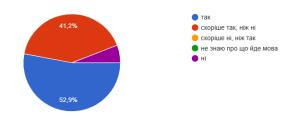
15 відповідей



Чи використовуєте Ви отримані за час навчання в Університеті компетенції в своїй діяльності?



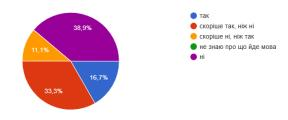
17 відповідей



Чи допомогла Вам у пошуку роботи університетська служба сприяння працевлаштуванню випускників?

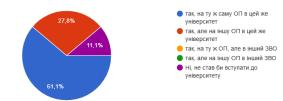


18 відповідей



Якби була можливість повернутися в минуле, стали 6 Ви знову вступати до університету?





## Faculty of Management and Business Design

## 101 Graduates17 Respondents

### Specialty in which you are studying(Master's degree)

- 072 finance, banking and insurance − 2 (11,8%)
- 075 marketing 4 (23,5%)
- 073 management 7 (41,2%)
- 076 Entrepreneurship and trade 4 (23,5%)

### Year of graduation from KNUTD(Master's degree)

- 2022 -3 (17,6)
- 2023 5 (29,4 %)
- 2024 9(52,9%)

#### What are you currently doing?

- I work by profession 5 (29,4%)
- I do not work in my profession 5 (29,4 %)
- I have my own business -2 (11,8%)
- I work in a related specialty 2 (11,8%)
- I serve in the army -2 (11,8%)
- looking for a job -1 (5,9%)

### Did the practice facilitate your adaptation in the profession?

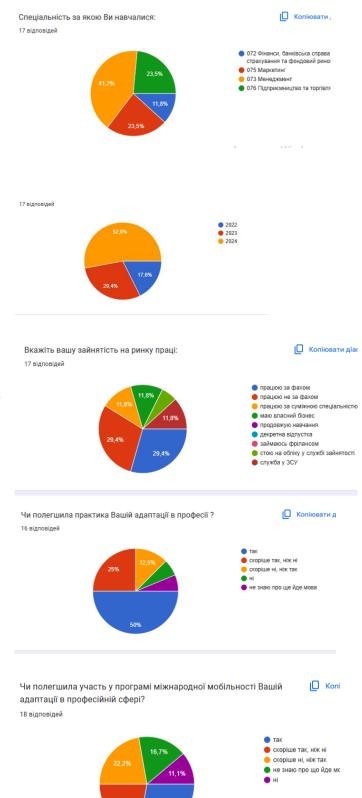
- yes 8 (50%)
- rather yes, than no -4 (25%)
- rather no, than yes -2 (12,5%)
- no -2 (12.5%)
- I don't know what it is about at all 1 (6,3%)

# Did participation in the international mobility program facilitate your adaptation in the professional sphere?

- yes -5 (27,8%)
- rather yes, than no -4(22,2%)
- rather no, than yes -4 (22,2%)
- no 2(11,1%)

## Факультет управління та бізнес-дизайну

#### 101 випускники 17 опитаних



• I don't know what it is about at all -3 (16,7%)

## Do you use the competences acquired during your studies at the University in your activities?

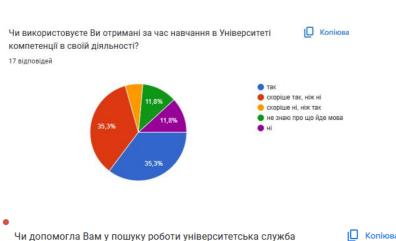
- yes -6 (35,3%)
- rather yes, than no -6 (35,3%)
- rather no, than yes -1 (5,9%)
- no 2(11.8%)
- I don't know what it is about at all -2 (11,8%)

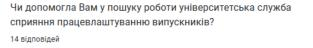
#### Did the university's graduate employment assistance service help you in your job search?

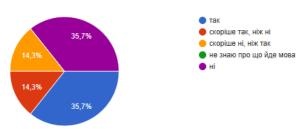
- yes -5 (35,7%)
- rather yes, than no -11 (14,3 %)
- rather no, than yes -8 (14,3 %)
- no -5 (35,7%)

## If you could go back in time, would you go back to the University?

- yes, for the same OP at the same university 11 (73,3%)
- yes, but for another OP at the same university -2(13,3%)
- yes, to another OP, to another university -1 (6,7%)
- no, I wouldn't go to university 1 (6,7%)















## **Faculty of Arts** and **Fashion**

### 30 Graduates 18 Respondents

### Year of graduation from KNUTD(Master's degree)

2022 - 3(20%)

2023 - 7 (46,7%)

2024 - 5 (33,3 %)

#### Specialty in which you are studying

- 182 technologies of light industry–9 (56,3 %)
- 015.36 professional education 7 (43,8 %)

#### What are you currently doing?

- I work by profession 9 (50%)
- I do not work in my profession 8 (44,4%)
- I'm looking for a job -1 (5,6%)

### Did the practice facilitate your adaptation in the profession?

- yes 6 (35,3%)
- rather yes, than no -5 (29,4%)
- rather no, than yes -5 (29,4%)
- no 1 (5,9%)

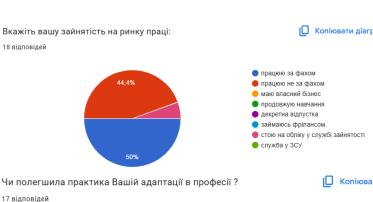
## Did participation in the international mobility program facilitate your adaptation in the professional sphere?

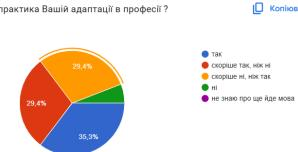
- yes -6 (37,5%)
- rather yes, than no -5 (31,3%)
- rather no, than yes -1 (6,3%)
- I don't know what it is about at all -4 (25%)

## **Факультет мистецтв** і моди

#### 30 випускники 18 опитаних







Чи полегшила участь у програмі міжнародної мобільності Вашій адаптації в професійній сфері?

16 відповідей







## Do you use the competences acquired during your studies at the University in your activities?

- yes -9 (52,9%)
- rather yes, than no -6 (35,3%)
- rather no, than yes -2 (11,8%)

#### Did the university's graduate employment assistance service help you in your job search?

- yes -4 (25%)
- rather yes, than no -12 (12,3%)
- rather no, than yes -4 (25%)
- no 9 (56,3 %)
- I don't know what it is about at all 1 (6,3 %)

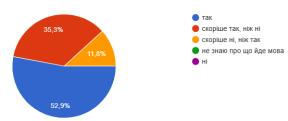
### If you could go back in time, would you go back to the University?

- yes, for the same OP at the same university
  -11 (64,7%)
- yes, but for another OP at the same university -3 (17,6%)
- yes, to another OP, to another university 1(5,9 %)
- no, I wouldn't go to university 1 (5,9%)

Чи використовуєте Ви отримані за час навчання в Університеті компетенції в своїй діяльності?



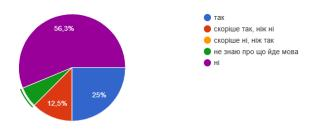
17 відповідей



Чи допомогла Вам у пошуку роботи університетська служба сприяння працевлаштуванню випускників?

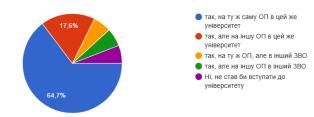


16 відповідей



Якби була можливість повернутися в минуле, стали б Ви знову вступати до університету?





# Faculty of Chemical and Biopharmaceutical Technologies

## 124 Graduates31 Respondents

### What educational program are you studying? (Master's degree)

- 226 Pharmacy, Industrial Pharmacy 7 (28 %)
- 161 Chemical Technology and Engineering 15 (60%)
- 162 Biotechnology and Bioengineering 3 (12%)

### Year of graduation from KNUTD (Master's degree)

2022 – 10 (32,3 %) 2023 – 17 (54,8 %) 2024 - 4 (12,9%)

#### What are you currently doing?

- I work by profession— 28 (90,3 %)
- I have my own business– 2 (6,5 %)
- I do not work in my profession −1 (3,2%)

### Did the practice facilitate your adaptation in the profession?

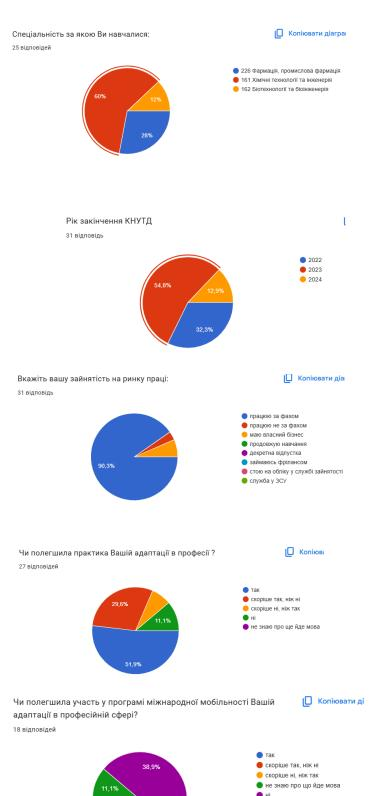
- yes 14 (51,9%)
- rather yes, than no -8 (29,6%)
- rather no, than yes -2 (7,4%)
- no 3(11,1%)

# Did participation in the international mobility program facilitate your adaptation in the professional sphere?

- yes -4(22,2%)
- rather yes, than no -5 (27,8%)
- no 7 (38,9%)

# Факультет хімічних та біофармацевтичних технологій

#### 124 випускники 31 опитаних



 I don't know what it is about at all − 2 (11,1%)

## Do you use the competences acquired during your studies at the University in your activities?

- yes -15 (51,7%)
- rather yes, than no -10 (34,5%)
- rather no, than yes -4 (13,8 %)

#### Did the university's graduate employment assistance service help you in your job search?

- yes 5 (26,3%)
- rather yes, than no − 3 (15,8%) no − 11 (57,9%)

## If you could go back in time, would you go back to the University?

- yes, for the same OP at the same university 19 (70,4%)
- yes, but for another OP at the same university -4 (14,8%)
- yes, but for another OP, to another university -2 (7,4%)
  - no, I wouldn't go to university 1
     (3,7%)

Чи використовуєте Ви отримані за час навчання в Університеті компетенції в своїй діяльності?

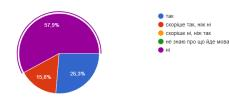


29 відповідей



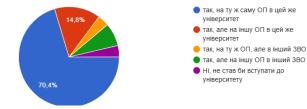
Чи допомогла Вам у пошуку роботи університетська служба сприяння працевлаштуванню випускників? Копіювать

19 відповідей



Якби була можливість повернутися в минуле, стали б Ви знову вступати до університету?

П Копіювати діа



### **Faculty of Mechatronics and Computer Technologies**

### 72 Graduates 20 Respondents

#### Specialty in which you are studying (Master's degree)

- 122 Computer science 6 (30%)
- 131 Applied mechanics 5 (25%)
- 133 Industrial engineering 7(35 %)
- 174 Automation, computer-integrated technologies and robotics -2 (10%)

#### Year of graduation from KNUTD (Master's degree)

#### What are you currently doing?

- I work by profession 9 (45%)
- I do not work in my profession 11 (55%)

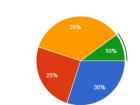
#### Did the practice facilitate your adaptation in the profession?

- yes 13 (65%)
- rather yes, than no -7 (65%)


### Факультет мехатроніки та комп'ютерних технологій

### 72 випускники 20 опитаних

Спеціальність за якою Ви навчалися: 20 відповідей

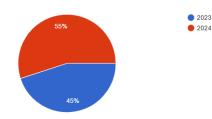


П Копіювати діаграму



Рік закінчення КНУТД





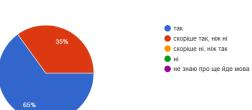
П Копіювати діагра

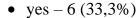
□ Копіювати д

Вкажіть вашу зайнятість на ринку праці: 20 відповідей



Чи полегшила практика Вашій алаптації в професії ? 20 вілповілей





- rather yes, than no -4 (22,2%)
- no 2(11,1%)
- I don't know what it is about at all -6(33,3%)

Do you use the competences acquired during your studies at the University in 20 відповідей your activities?

- yes -15 (75%)
- rather yes, than no -5 (25%)

Did the university's graduate employment assistance service help you in your job search?

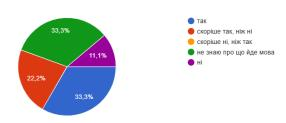
- yes -8 (40%)
- rather yes, than no -8 (40%)
- rather no, than yes -1 (5%)
- no 3 (15%)

If you could go back in time, would you go back to the University?

- yes, for the same OP at the same university – 11 (73,3%)
- yes, but for another OP, to another university – 4 (27,7%)

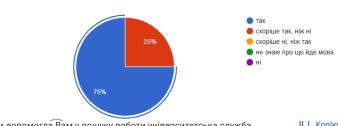
Чи полегшила участь у програмі міжнародної мобільності Вашій адаптації в професійній сфері?





Чи використовуєте Ви отримані за час навчання в Університеті компетенції в своїй діяльності?

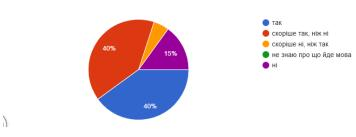




Чи допомогла Вам у пошуку роботи університетська служба сприяння працевлаштуванню випускників?

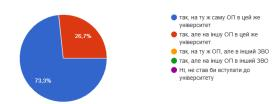


20 відповідей



Якби була можливість повернутися в минуле, стали б Ви знову вступати до університету?





## **Institute of Engineeringand Information Technologies**

## 53 Graduates15 Respondents

### 53 випускники 15 опитаних

Інститут інженерії та

інформаційних технологій

### What educational program are you studying? (Master's degree)

- 123 computer engineering (master's degree) 6 (40 %)
- electrical household appliances (master's degree) –
   9 (60 %)

### Year of graduation from KNUTD (Master's degree)

2023 – 10 (66,7 %) 2024 – 5 (33,3%)

#### What are you currently doing?

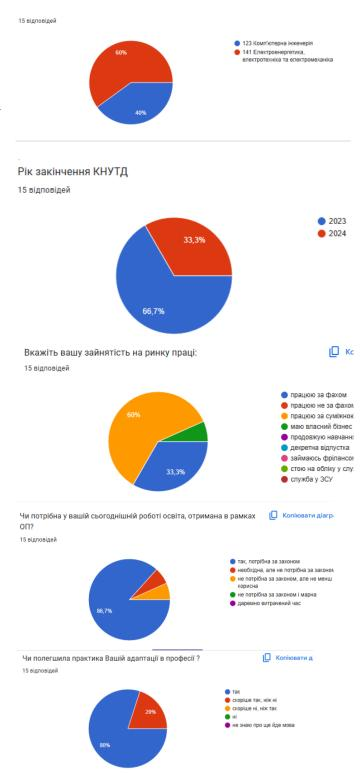
- I work by profession 5 (33,3%)
- I work in a related specialty 9 (60%)
- I have my own business–1 (6,7 %)

### Is the education received within the OP necessary in your current work?

- yes, required by law 13 (86,7%)
- it is necessary, but not required by law -1 (6,7%)
- not required by law, but nevertheless useful 1
   (6,7%)

### Did the practice facilitate your adaptation in the profession?

- yes 12 (80%)
- rather yes, than no -3 (20%)



- yes 5 (33,3%)
- rather yes, than no -10(66,7%)

Do you use the competences acquired during your studies at the University in your activities?

- yes -6 (42,9%)
- rather yes, than no -8 (57,1%)

Did the university's graduate employment assistance service help you in your job search?

- yes -8 (57,1%)
- rather yes, than no -6 (42,9%)

If you could go back in time, would you go back to the University?

- yes, for the same OP at the same university 18 (73,3 %)
- yes, but for another OP at the same university – 11 (26,7%)



### **Institute of Law and Modern Technologies**

### 23 Graduates 16 Respondents

#### Level of higher education

• second (master) –16 (100 %)

### Specialty in which you are studying (Master's degree)

 Economic and legal activity 1 – (16 100%)

### Year of graduation from KNUTD (Master's degree)

#### What are you currently doing?

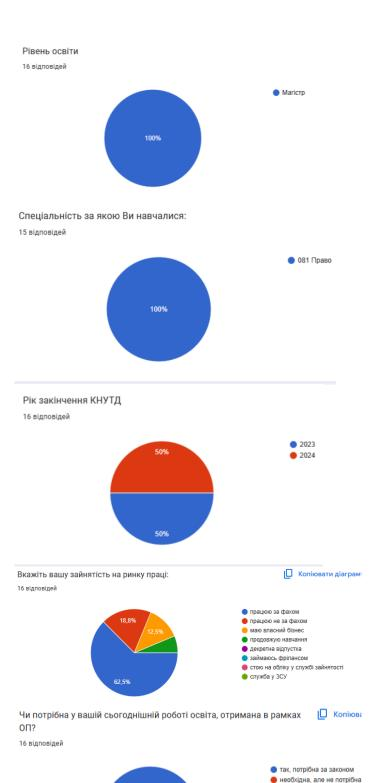
- I work by profession 10 (62,5 %)
- I do not work in my profession 3 (18,8%)
- I have my own business -2 (12,5%)
- I continue my studies– 1 (6,3%)

### Is the education received within the OP necessary in your current work?

• yes, required by law –16 ( 100%)

## **Інститут права та сучасних технологій**

### 23 випускники 16 опитаних



не потрібна за законом, алкорисна
 не потрібна за законом і ма
 даремно витрачений час

### Did the practice facilitate your adaptation in the profession?

- yes -12 (85,7%)
- rather yes, than no -1 (7,1%)
- no -1 (7,1 %)

## Did participation in the international mobility program facilitate your adaptation in the professional sphere?

- yes 8 (50%)
- rather yes, than no -6 (37,5%)
- no 1 (6,3 %)
- I don't know what it's all about 1 (6,3%)

## Do you use the competences acquired during your studies at the University in your activities?

- yes 14 (87,5%)
- rather yes, than no -2 (12,5%)

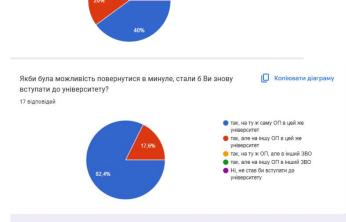
## Did the university's graduate employment assistance service help you in your job search?

- yes -6(40%)
- rather yes, than no -3 (20%)
- rather no, than yes -2 (13,3%)
- no 4(26,7)

### If you could go back in time, would you go back to the University?

- yes, for the same OP at the same university
   14 (82,4%)
- yes, but for another OP at the same university 3 (17,6%)





## **Faculty of Cultural and Creative Industries**

## 23 Graduates15 Respondents

#### Year of bachelor's degree

- 2023 6 (40 %)
- 2024 9 (60 %)

### **Educational program(bachelor's degree)**

• 241Hotel and restaurant business – 17 (100 %)

#### What are you currently doing?

- I work by profession 7 (41,2%)
- I work in a related specialty 5 (29,4 %)
- I have my own business– 3 (17,6 %)
- I serve in the army 2 (11,8%)

## Is the education received within the OP necessary in your current work?

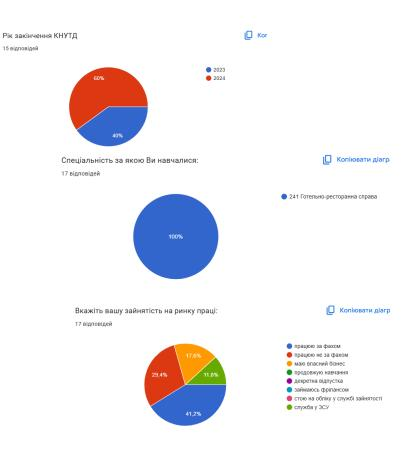
- yes, required by law -9 (52,9 %)
- it is necessary, but not required by law
   -3 (17,6%)
- not required by law, but nevertheless useful 5 (29,4 %)

### Did the practice facilitate your adaptation in the profession?

- yes 11 (64,7%)
- rather yes, than no -5 (29,4%)
- rather no, than yes -4 (15,5%)

### Факультет культурних і креативних індустрій

### 23 випускники 15 опитаних





- yes 7 (41,2%)
- rather yes, than no 5 (29,4%)%)
- rather no, than yes -1 (5,9%)
- no -4 (23,5%)

•

## Do you use the competences acquired during your studies at the University in your activities?

- yes -8 (47,1%)
- rather yes, than no -6 (35,3%)
- rather no, than yes -2 (11,8%)
- no 1 (5,9%)

Did the university's graduate employment assistance service help you in your job search?

- yes -6 (37,5%)
- rather yes, than no -5 (19,2%)
- rather no, than yes -1 (6,3%)
- no 4 (25%)
- I don't know what it is about at all 1(3,8%)

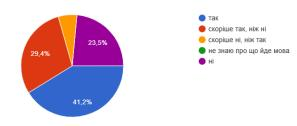
### If you could go back in time, would you go back to the University?

- yes, for the same OP at the same university – 8 (47,1%)
- yes, but for another OP at the same university 6 (24%)
- yes, for the same OP, but at a different university – 3 (17,6%)
- I wouldn't go to university 1 (5,9%)

Чи полегшила участь у програмі міжнародної мобільності Вашій адаптації в професійній сфері?



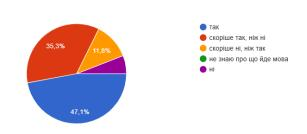
17 відповідей



Чи використовуєте Ви отримані за час навчання в Університеті компетенції в своїй діяльності?



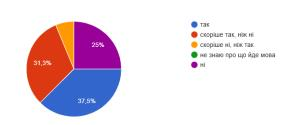
17 відповідей



Чи допомогла Вам у пошуку роботи університетська служба сприяння працевлаштуванню випускників?



16 відповіде



Якби була можливість повернутися в минуле, стали б Ви знову вступати до університету?



